

Installation Instructions



YAMAHA TRACER 700 2016 CRASH PROTECTION

Product Reference - 13369

Kit Contents

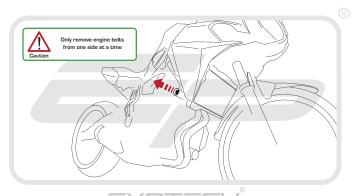
- A 2 x Bobbin Heads
- B 2 x Bobbin Spacers
- © 2 x Impact Absorbing Washers
- D 2 x M12 130 x 1.25 Cap Head Bolts
- © 2 x M12 Washers



R

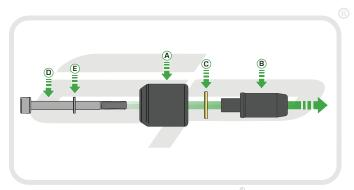






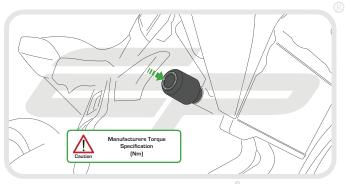








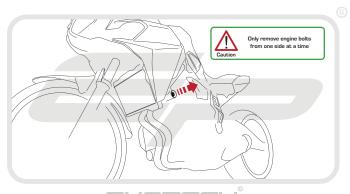






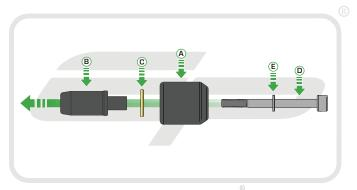








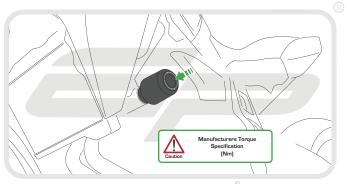


















It is recommended that periodic inspections are made to ensure that all bolts are tightend to the specified torque settings.

Should the bike be involved in an accident a thorough inspection should be made and any components that have taken an impact, no matter how small, be replaced





www.evotech-performance.com